## English 4e/3e

Welcome!

## Les objectifs du jour

- Découvrir un art très ancien, qui a toujours cours aujourd'hui;
- Comprendre la place de la nature dans les traditions artistiques de certains peuples Nord-Américains;
- Comprendre une vidéo sur cet art;
- Méthodologie : décrire une image en anglais et poser des questions.

## Tongue Twister Town Say it fast

wood would a Woodchuck chuck if a woodchuck could chuck WOOd?



Can you guess what it

## ist oday's theme

Look at these pictures!

## Today's theme

Picture 1




#### a cedar tree

100-300





# Today's theme Picture 3



## Today's theme

Picture 4



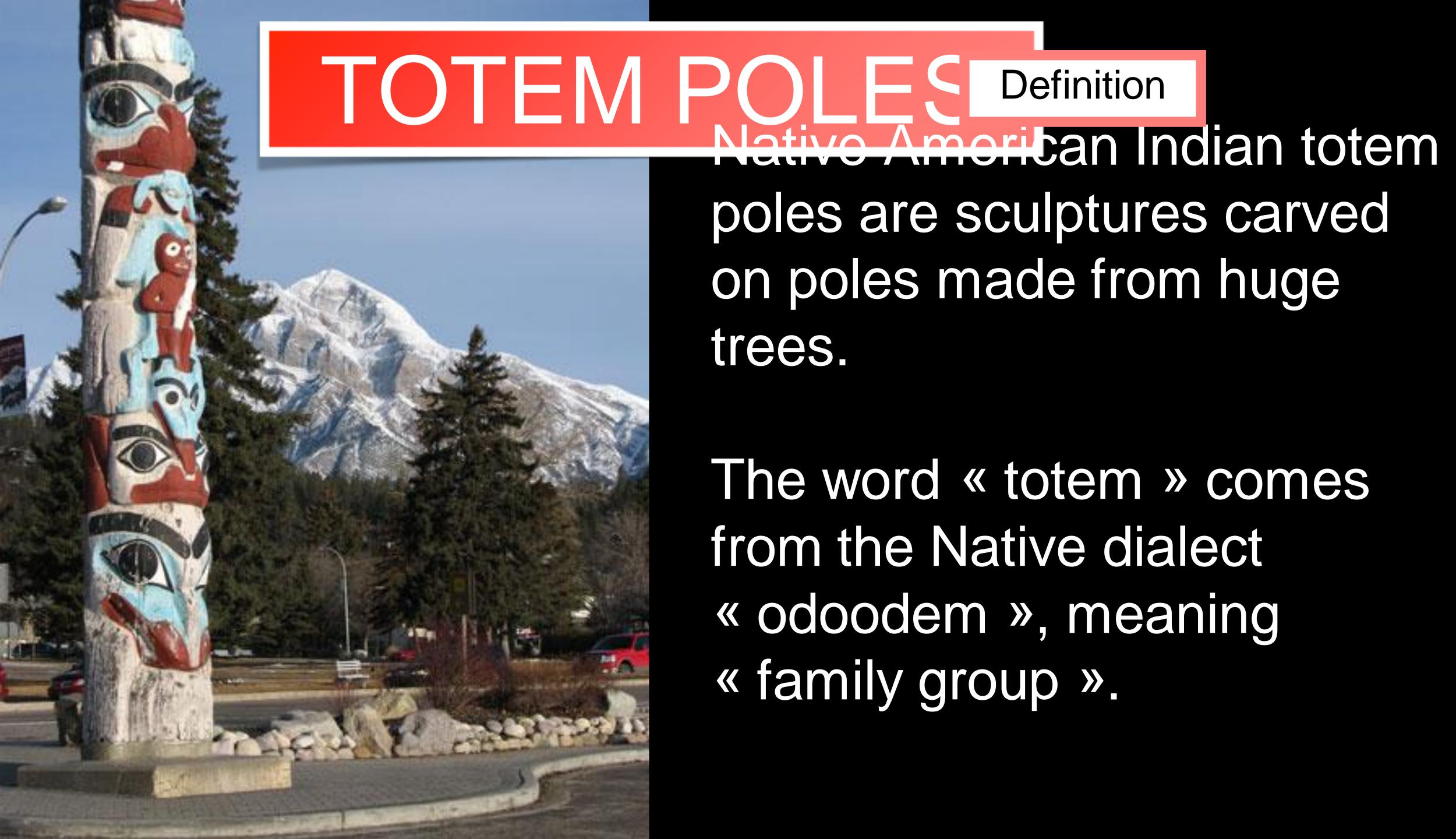
paint and brush

## Today's theme

Recap!







poles are sculptures carved on poles made from huge trees.

The word « totem » comes from the Native dialect « odoodem », meaning « family group ».

#### Totem Poles


Image

There is a... \( \sim \text{x singular} \)

here are... \( \Boxed{\omega} \) \( \mathbb{\omega} \) \( \mathbb{

I/ we can see...

> From general to detail



#### Totem Poles

Description:

shows a North-western American landscape. In the foreground, on the left, we can see a totem pole. In the middle, there is a forest. In the background, there are mountains.

Detailed description: On the totem, we can see different creatures with human characteristics. At the bottom of the totem, there is an animal. It could be a bird. At the top, there is a different animal, with fangs. It could represent a predator.



rue / or False ?

« All Native tribes created totem ooles. »

"The animal at the top of the totem pole is the strongest animal."

rue / or False ?

# « A totem pole is a religious emblem. »

# Where are we going today?



Can you guess what you'll

## « Totem poles: a Portal to the Past »

### Some tips

#### Before


- It's... a VIDEO. The images are as important as the sound. They can help you understand things you hear.
- Try to IDENTIFY where it is, who is talking.
- SILENCES and MUSIC are also important because you can focus on the images.
- CONNECT different terms to a specific theme/subject.
- It's OK if you don't understand everything! Relax, it's just practice!
- If you're watching this lesson on a computer, don't hesitate to watch the video again.
- Let's recap in French!



What did you




What did you



#### What did you









What did you



"There's a certain relationship that our people have with the cedartree. It reconnects us with our ancestors, with our story, with our identity."



"I'm following their footsteps"



Let's

 Aerial view of a North-western American landscape (sea,

forests...)

Cedar Tree +
Objects crafted out of cedar wood
Central to their

lives

Carving, crafting,

- Traditional techniques
  - They're doing it together

Idea of connection with their ancestors when making a totem pole

#### Video Let's

- For the people of the Pacific North West, cedar trees
- Their ancestors crafted all sorts of objects for their e
- They also carved cedar wood into totem poles.
- These totem poles represent the connection with the (a portal) to their past, to their history.

## Jeopardy!

Let's play!



# Do you know "Jeopardy!"? It's like a quiz in reverse!

Here is an example...

## Jeopardy! Let's play!

# The answer: etween 100 and 300 years.

The question \_\_\_\_\_\_ live?

## Jeopardy! Let's play!

The answer:

### In the Pacific North-West.

The question

poles?



The answer:

## A portal to the past.

The question

:

represent?
What is the fittle of today's video?

## Jeopardy! Let's play!

# The answer: To hide your face during ceremonies.

The question a ceremonial mask?

### Jeopardy!

WH- questions

where when why how how + adj/adv ...

### Recap

#### Ce que nous avons vu

- Nous avons (re)découvert l'art très ancien de créer des totems chez certains peuples nord-américains et nous avons vu à quoi ils servaient.
- Nous avons vu qu'au-delà de la dimension artistique, le totem représente un lien spirituel entre son créateur et ses ancêtres, qui le fabriquaient de la même façon.
- Nous avons revu comment décrire une image et les expressions qui peuvent nous y aider.
- Nous avons revu comment poser des questions ouvertes ("wh questions").

## English 4e/3e

Goodbye!

Stay home
Stay safe
Practice your English!